
OSFP-H40G-AOCXM-BB SERIES

40G ACTIVE OPTICAL CABLE NETWORKING

24/7 TECHNICAL SUPPORT AT 877.877.2269 OR VISIT BLACKBOX.COM





40G ACTIVE OPTICAL CABLE FOR NETWORKING DATA SHEET





QSFP-H40G-AOC1M-BB

INTRODUCTION

Black Box 40G Active Optical Cables provide premium, error-free performance for data, storage, and high-performance computing (HPC) interconnectivity. 100% compatible to Cisco QSFP-H40G-AOCxM= Active Optical Cables, these cables connect your Cisco switches, routers and servers. Constructed for full compliance with the QSFP+ Multi-Source Agreement (MSA) and SFF-8436 industry standards, you can also make connections among your non-Cisco, 40G compatible networking equipment. Programmed, tested and serialized to ensure compliance and functionality, Black Box Active Optical Cables are the ideal solution for 40G Ethernet, Infiniband QDR, 4G/8G/10G Fiber Channel applications and more.

Ultra-Thin and Light Design is Ideal for High-Density, High-Bandwidth Applications

Active Optical Cables are much thinner and lighter than their copper direct attach cable (DAC) counterparts, making them perfect for use in today's ultra-high density applications, where they take up less space and put less stress on equipment. The increase in space leads to increased air flow, saving you money on cooling overheated equipment. Also, optical technology provides significantly higher bandwidth than copper direct attach cable, allowing for ultra-fast data transmission at long distances, unlike DACs, which start to experience excessive bit error rates at over 16.4 feet (5 m).

All-in-One Solution Makes for Simple Connections with Low Latency

With an all-in-one, hot-swappable cable design, active optical cables provide you with an easy to connect solution that doesn't require purchasing multiple transceivers and cabling. The lack of additional connection points also means lower latency, so you can be confident of your data integrity. Hot-swappability makes upgrades and equipment replacements a breeze, minimizing downtime to your network connectivity. In addition, AOCs provide a cost-efficient low-power solution (less than 2.5 W) that is essential in today's high data-rate applications.

Minimal EMI Profile

Active Optical Cables (AOC) feature a minimal EMI/RFI profile due to their fiber optic construction. Superior resistance to EMI/RFI interference ensures data integrity, which is essential in today's ultra-high density rackmount applications that cannot tolerate any signal downtime or interruption. And as security concerns continue to grow, fiber is well suited to provide protection against tapping of your data.

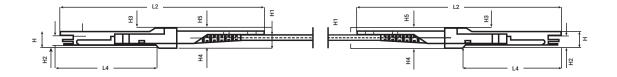
FEATURES

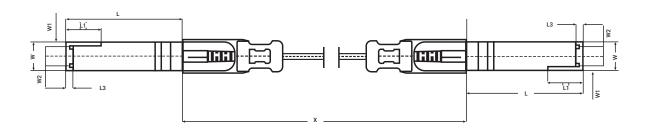
- 100% COMPATIBLE TO CISCO QSFP-H40G-AOCXM
- COMPLIES WITH QSFP+ MULTI-SOURCE AGREEMENT (MSA) AND SFF-8436 STANDARDS
- USES VCSEL TECHNOLOGY OVER 850-NM MULTIMODE FIBER FOR OPTIMAL PERFORMANCE
- ULTRA-THIN AND LIGHT OPTICAL CABLING IDEAL FOR HIGH-DENSITY NETWORKING APPLICATIONS
- LOW POWER USAGE (LESS THAN 2.5 W) IS EXTREMELY VALUABLE IN HIGH DATA RATE APPLICATIONS
- PERFECT FOR POINT-TO-POINT, INTRA-RACK AND RACK-TO-RACK CONNECTIONS OF 40G EQUIPMENT
- CONSTRUCTED USING LSZH LOW-SMOKE ZERO HALOGEN CABLING
- CASE SUPPORTS OPERATING TEMPERATURE RANGE OF 32 TO 158° F (0 TO 70° C)



DIMENSIONAL DIAGRAMS AND SPECIFICATIONS

40G ACTIVE OPTICAL CABLE FOR NETWORKING DATA SHEET





DIMENSIONS IN MILLIMETERS (MM)															
	L	L1	L2	L3	L4	W	W1	W2	Н	H1	H2	НЗ	H4	H5	H6
MAXIMUM	72.2	_	128	4.35	61.4	18.45	_	6.2	8.6	12.4	5.35	2.5	1.6	2.0	_
TYPICAL	72.0	_	_	4.20	61.2	18.35	_	_	8.5	12.2	5.2	2.3	1.5	1.8	6.55
MINIMUM	68.8	16.5	124	4.05	61.0	18.25	2.2	5.8	8.4	12,0	5.05	2.1	1.3	1.6	_

NOTE: X is the cable length (1, 2, 3, 5, 10, or 15 meters [m]).

ABSOLUTE MAXIMUM RATINGS							
PARAMETER	SYMBOL	MIN.	TYPICAL	MAX	UNIT	NOTES	
SUPPLY VOLTAGE	VCC3	-0.5	_	+3.6	٧	_	
STORAGE TEMPERATURE	Ts	-10	_	+70	°C	_	
OPERATING HUMIDITY	TOP	+5	_	+85	%	1	

NOTE1: No condensation.

40G ACTIVE OPTICAL CABLE FOR NETWORKING DATA SHEET

RECOMMENDED OPERATING CONDITIONS							
PARAMETER	SYMBOL	MIN.	TYPICAL	MAX	UNIT	NOTES	
OPERATING CASE TEMPERATURE	Тс	0	_	+70	°C	_	
POWER SUPPLY VOLTAGE	Vcc	3.14	3.3	3.47	V	_	
POWER DISSIPATION	Pd	_	_	2.5	W	_	
BIT RATE	BR	10.3125	25.78125	_	Gbps	_	

ELECTRICAL CHARACTERISTICS							
PARAMETER		SYMBOL	MIN.	TYPICAL	MAX	UNIT	NOTES
MOD SELL	MODULE SELECT	VOL	0	_	0.8	V	_
	MODULE UNSELECT	VOH	2.5	_	Vcc	V	_
LOW POWER	MODE LP MODE	VIL	0	_	0.8	V	_
	NORMAL OPERATION	VIH	2.5	_	Vcc±-0.3	V	_
RESETL	RESET	VIL	0	_	0.8	V	_
	NORMAL OPERATION	VIH	2.5	_	Vcc±-0.3	V	_
MODPRSL	NORMAL OPERATION	VOL	0	_	0.4	V	_
INTL	INTERRUPT	VOL	0	_	0.4	V	_
	NORMAL OPERATION	VOH	2.4	_	Vcc	V	_
TRANSMITTER							
DIFFERENTIAL DATA INPUT SWING		Vout	200	-	1600	mV	_
INPUT DIFFERENTIAL IMPEDANCE	ZD	90	100	110	Ohms	_	
RECEIVER							
DIFFERENTIAL DATA OUTPUT SWING	VIN p-p	350	_	800	mVpp	_	
OUTPUT DIFFERENTIAL IMPEDANCE	BER	_	_	E-12	_	1	
INPUT DIFFERENTIAL IMPEDANCE		ZIN	90	100	110	Ohms	_

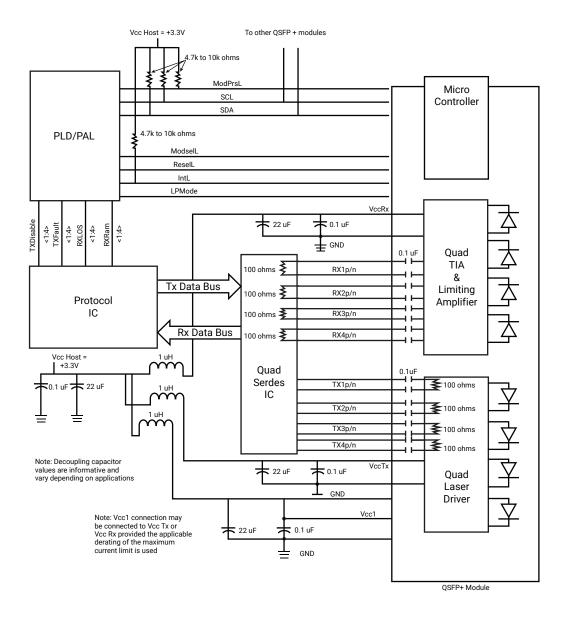
NOTE:

1. PRBS 2³¹ -1 @10.3125 Gbps



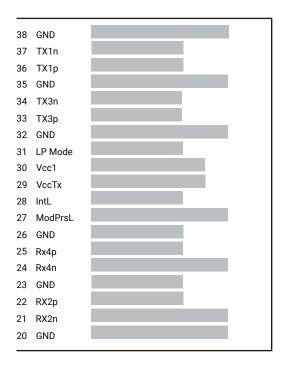
40G ACTIVE OPTICAL CABLE FOR NETWORKING DATA SHEET

RECOMMENDED INTERFACE CIRCUIT

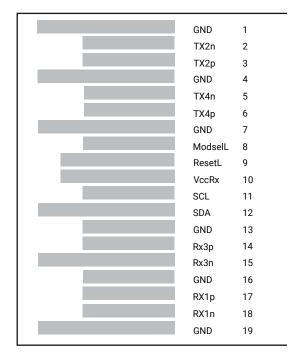


40G ACTIVE OPTICAL CABLE FOR NETWORKING DATA SHEET

PIN DESCRIPTIONS







40G ACTIVE OPTICAL CABLE FOR NETWORKING DATA SHEET

PIN FUNCTION DEFINITIONS					
PIN	SYMBOL	NAME/DESCRIPTION	NOTES		
1	GND	Ground	1		
2	TX2n	Transmitter Inverted Data Input	_		
3	TX2p	Transmitter Non-Inverted Data Input	_		
4	GND	Ground	1		
5	TX4n	Transmitter Inverted Data Input	_		
6	TX4p	Transmitter Non-Inverted Data Input	_		
7	GND	Ground	1		
8	ModSelL	Module Select	_		
9	ResetL	Reset Select	_		
10	Vcc RX	+3.3 V Power Supply Receiver	_		
11	SCL	2-wire serial interface clock	_		
12	SDA	2-wire serial interface data	_		
13	GND	Ground	1		
14	RX3p	Receiver Non-Inverted Data Output			
15	RX3n	Receiver Inverted Data Output			
16	GND	Ground	1		
17	RX1p	Receiver Non-Inverted Data Output			
18	RX1n	Receiver Inverted Data Output			
19	GND	Ground	1		
20	GND	Ground	1		
21	RX2n	Receiver Inverted Data Output	_		
22	RX2p	Receiver Non-Inverted Data Output	_		
23	GND	Ground	1		
24	RX4n	Receiver Inverted Data Output			
25	RX4p	Receiver Non-Inverted Data Output	_		
26	GND	Ground	1		
27	ModPrsL	Module Present	_		
28	IntL	Interrupt			
29	Vcc TX	+3.3 V power supply transmitter	_		
30	Vcc1	+3.3 V power supply			
31	LPMode	Low power mode			
32	GND	Ground	1		
33	TX3p	Transmitter Non-Inverted Data Input	_		
34	TX3n	Transmitter Inverted Data Input			
35	GND	Ground	1		
36	TX1p	Transmitter Non-Inverted Data Input			
37	TX1n	Transmitter Inverted Data Input			
38	GND	Ground	1		

NOTE:

 ${\bf 1.}\ Circuit\ Ground\ is\ internally\ isolated\ from\ Chassis\ Ground.$



40G ACTIVE OPTICAL CABLE FOR NETWORKING DATA SHEET

MECHANICAL DESIGN DIAGRAM MEMORY MAP

2-wire Serial Address 1010000x
Lower Page 00h
0 Identifier
1–2 Status
3-21 Interrupt Flags
22–33 Free Side Device Monitors
34-81 Channel Monitors
82-85 Reserved
86-98 Control
99 Reserved
100–104 Hardware Interrupt Pin Masks
105–106 Vendor Specific
107 Reserved
108–110 Free Side Device Properties
111–112 Assigned for use by PCI Express
113 Free Side Device Properties
114-118 Reserved
119–122 Password Change Entry Area (Optional)
123–126 Password Entry Area (Optional)
127 Page Select Byte

	<u> </u>	_	
	Optional	Optional	Optional
Upper Page 00h	Page 01h	Page 02h	Page 03h
128 Identifier	128 CC_APPS	128-255 User EEPROM	128-175 Free Side Device Thresholds
129–191 Base ID Fields	129 AST Table Length (TL)	Data	
	130-131 Application Code Entry 0		
	132–133 Application Code Entry 1		
	134-253 other entries		176-223 Channel Thresholds
192-223 Extended ID]		224 TX EQ and RX Emphasis Magnitude ID
224-255 Vendor Specific ID			225 RX output amplitude Indicators
			226-241 Channel Controls
			242–251 Channel Monitor Masks
	254–255 Application Code Entry TL		252-255 Reserved

SPECIFICATIONS AND ORDERING INFORMATION

40G ACTIVE OPTICAL CABLE FOR NETWORKING DATA SHEET

40G ACTIVE OPTICAL CABLE FOR NETWORKING				
CONNECTOR A	QSFP+ male			
CONNECTOR B	QSFP+ male			
CABLE JACKET TYPE	LSZH (Low-Smoke Zero Halogen)			
COLOR	Aqua			
FIBER GLASS TYPE	OM3			
DATA TRANSFER RATE	40 Gbps			
OPERATING TEMPERATURE	32 to 158° F (0 to 70 ° C)			
STORAGE TEMPERATURE	14 to +158° F (-10 to +70° C)			
POWER CONSUMPTION	Less than 2.5 W			
STANDARDS	QSFP+ MSA, SFF-8436			
APPROVALS	RoHS, CE, FCC			

LENGTH	MODEL
1-m	QSFP-H40G-AOC1M-BB
2-m	QSFP-H40G-AOC2M-BB
3-m	QSFP-H40G-AOC3M-BB
5-m	QSFP-H40G-AOC5M-BB
10-m	QSFP-H40G-AOC10M-BB
15-m	QSFP-H40G-AOC15M-BB

DISCLAIMER

Black Box Corporation shall not be liable for damages of any kind, including, but not limited to, punitive, consequential or cost of cover damages, resulting from any errors in the product information or specifications set forth in this document and Black Box Corporation may revise this document at any time without notice.

TRADEMARKS

Black Box and the Black Box logo type and mark are registered trademarks of Black Box Corporation.

Any other trademarks mentioned in this document are acknowledged to be the property of the trademark owners.

FILENAME: QSFP-H40G-AOC1M-BB_DS_REV1.PDF
© COPYRIGHT 2020. BLACK BOX CORPORATION. ALL RIGHTS RESERVED.

